

# 7th Grade History

Lesson #32 : May 5, 2020




# Learning Target:

I can detail the achievements of Ivan the Terrible.

### Lesson #32, Materials Needed

For this lesson you're going to need the following materials:

- ☐ Chromebook
- ☐ Pen or pencil
- Paper
- ☐ Cornell Notes




## Warm Up:

In yesterday's lesson we discussed Ivan III, who is also known as Ivan the Great. Today we are going to talk about Ivan IV, who is also known as Ivan the Terrible.

Before we get started I would like for you to brainstorm what makes someone a great ruler and what would make them terrible ruler? On your own sheet of paper jot down 2-3 characteristics of a good ruler and a terrible ruler.

#### Ivan III



Ivan IV



# Warm Up:

In yesterday's lesson we discussed Ivan III, who is also known as Ivan the Great. Today we are going to talk about Ivan IV, who is also known as Ivan the Terrible.


Before we get started I would like for you to brainstorm what makes someone a great ruler and what would make them terrible ruler? On your own sheet of paper jot down 2-3 characteristics of a good ruler and a terrible ruler.

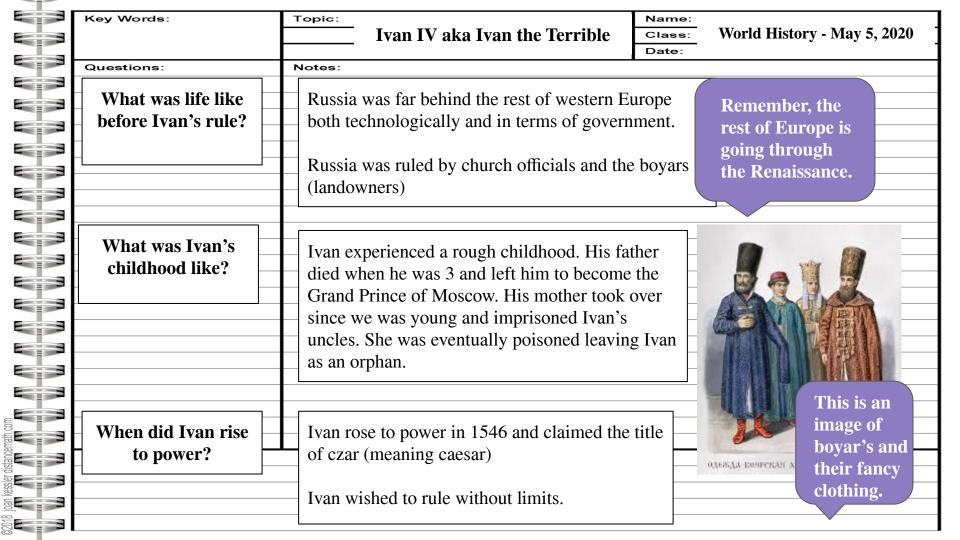
#### Ivan III

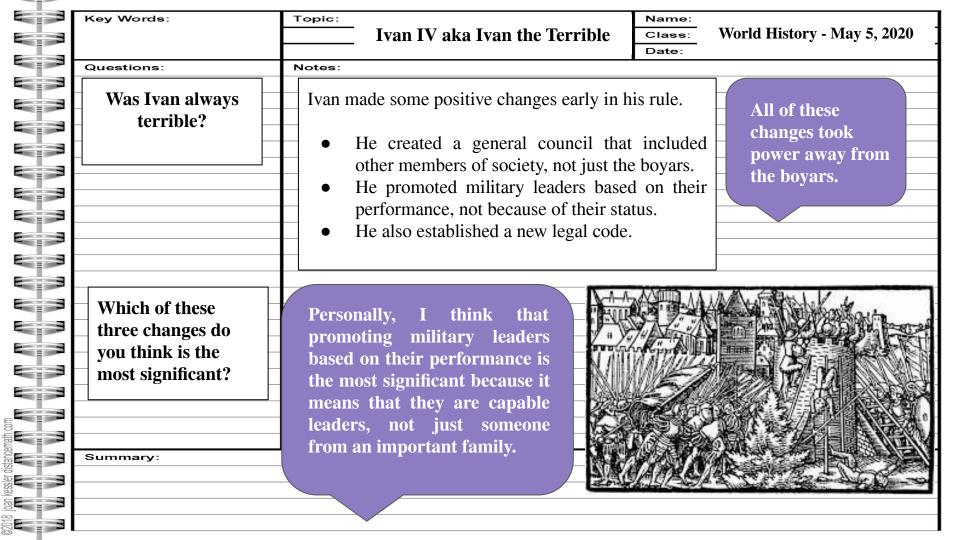


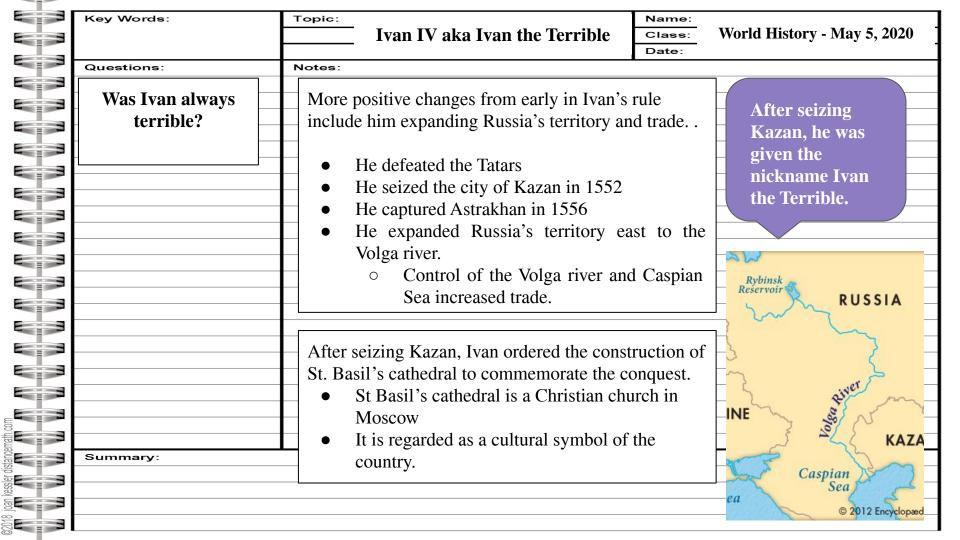
In my opinion, a great ruler cares about his people. Is fair and just. Is responsible. They do not take unnecessary risks. The make decisions that will improve their kingdom.

In my opinion, a terrible ruler is reckless. They do not care about their people. They make bad decisions that leave their kingdom in a worst position than when they rose to power.









### Lesson:

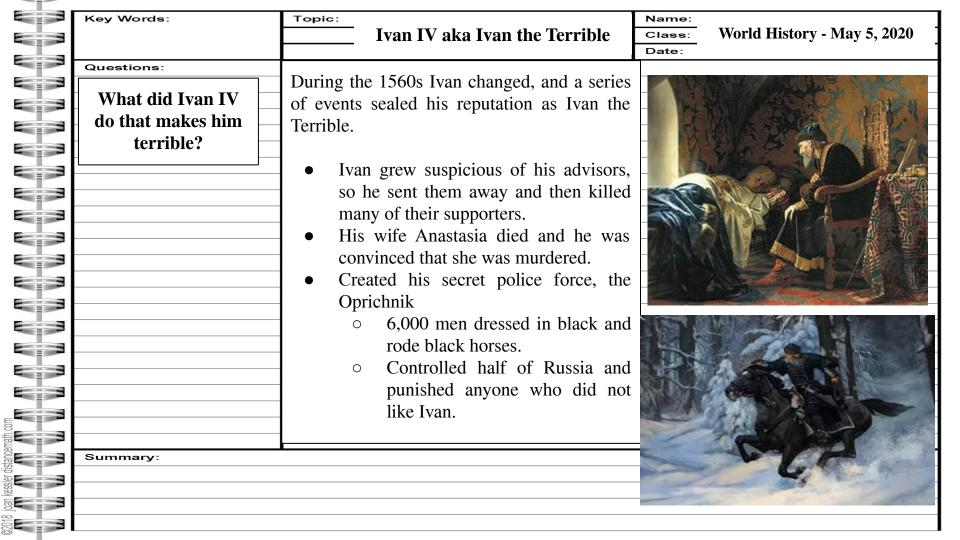


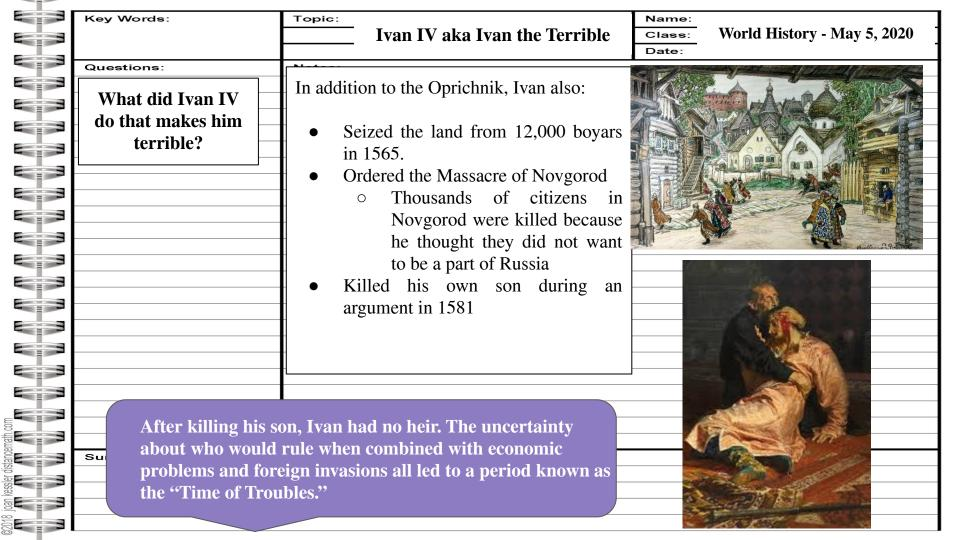
Russia's territory before Ivan IV is the purple area. Russia's territory after Ivan IV is represented by the green area.



Here are two short videos that give you a look inside Saint Basil's Cathedral.



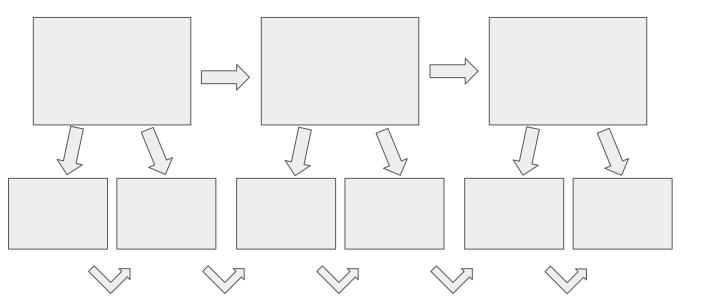




# Activity:

Now that you are more familiar with Ivan IV, or Ivan the Terrible. We are going to complete a sequence chart for his reign. On your own sheet of paper drawn the diagram below.

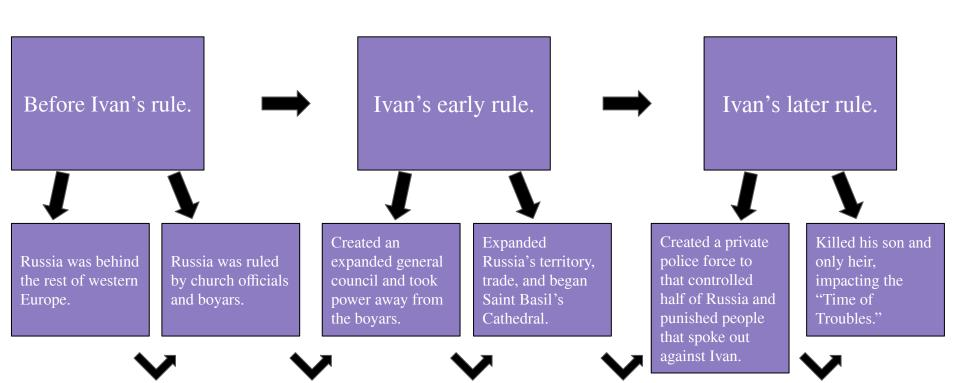
• Each big box will be a main topic and each small box will be an important event.



- Use your notes from today to help you fill in information
- Make sure to give yourself enough room to write a few words in each box.

### Activity:

Here is how I would break down Ivan's reign with examples of some of the events that I would include.



### Reflection:

Given your new understanding of Ivan IV, reflect on how Ivan's early rule was different from his later years? What was his legacy?

### Additional Resources:

If you would like to learn more about Ivan IV, feel free to use the following resources.

The Impact of Ivan the Terrible

Ivan the Terrible: The Story of Russia's Expansion

